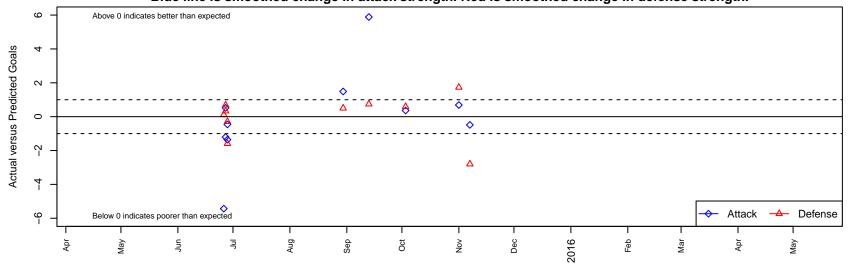
## **Ajax East Bay G99**

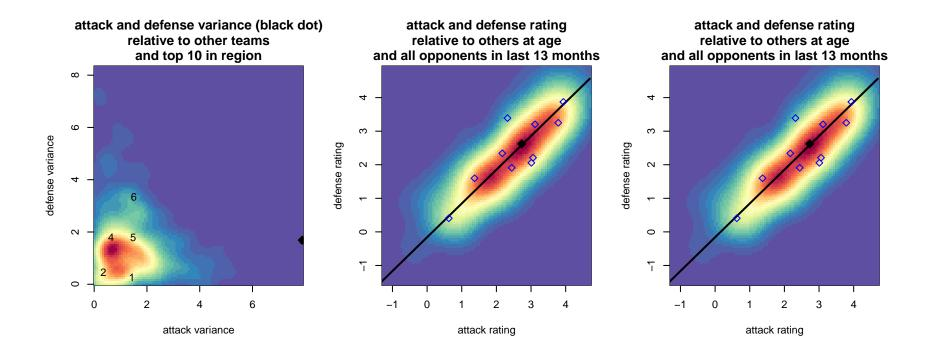
G99 total strength=1573 attack=15.41 defense=13.74 alt names used: Ajax East Bay 99G AJAX EAST BAY AEB 99G Venues played: 2015 Clash At the Border Gold/Silver U16 2015 FWRL CAN CRL U16

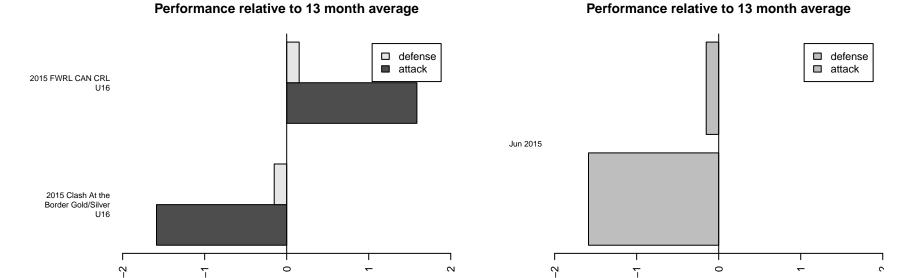
Ajax East Bay G99

Dots are actual minus expected GF (blue circles) and GA (red triangles).

Blue line is smoothed change in attack strength. Red is smoothed change in defense strength.

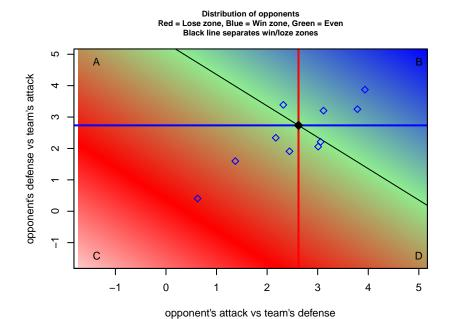






average number of goals per game relative to expected

average number of goals per game relative to expected



olot. A=Neither has attack advantage, B=Opponent has both attack and defense advantage, C=Opponent has both attack and defense disadvantage, D=Both have

date	home		away		venue	pred.home	pred.away
2015–11–07	Palo Alto SC 00 Blue G99	6	Ajax East Bay G99	0	2015 FWRL CAN CRL U16	3.20	0.49
2015–11–01	Ajax East Bay G99	1	Santa Clara Sporting Green G99	2	2015 FWRL CAN CRL U16	0.31	3.73
2015-10-03	Ajax East Bay G99	1	Pleasanton Rage ECNL G99	1	2015 FWRL CAN CRL U16	0.64	1.59
2015-09-13	Central Valley Futbol G99	0	Ajax East Bay G99	8	2015 FWRL CAN CRL U16	0.74	2.11
2015-08-30	Ajax East Bay G99	3	California Northstars G99	1	2015 FWRL CAN CRL U16	1.51	1.50
2015-06-28	Ajax East Bay G99	0	FC Diablos G99	1	2015 Clash At the Border Gold/Silver U16	0.46	0.71
2015-06-28	Eastside Timbers Red G99	3	Ajax East Bay G99	0	2015 Clash At the Border Gold/Silver U16	1.41	1.36
2015-06-27	Washington Timbers Green G99	0	Ajax East Bay G99	0	2015 Clash At the Border Gold/Silver U16	0.68	1.21
2015-06-27	Ajax East Bay G99	3	Westside Timbers Samba G99	0	2015 Clash At the Border Gold/Silver U16	2.48	0.33
2015-06-26	Ajax East Bay G99	2	PCU Black Magic G99	0	2015 Clash At the Border Gold/Silver U16	7.43	0.11